coax® data sheet - coaxial valve

type CFM 08



08/2021



Above stated body materials refer to the valve port connections that get in contact with the media only!

details needed for main valve

- orifice
- port
- function NC/NO
- operating pressure
- flow rate
- media
- media temperature
- ambient temperature
- type of actuation

details needed for pneumatic actuation

- nominal voltage
- type of protection
- actuation pressure range min/max
- pilot valve type

The valves' technical design is based on media and application requirements. This can lead to deviations from the general specifications shown on the data sheet with regards to the design, sealing materials and characteristics.

If order or application specifications are incomplete or imprecise there exists a risk of an incorrect technical design of the valve for the required application. As a consequence, the physical and / or chemical properties of the materials or seals used, may not be suitable for the intended application.

specifications not highlighted are standard specifications highlighted in grey are optional

2/2-way valve	externally controlled				
pressure range	PN 0-40 b	ar			
orifice	DN 8 mm				
connection	thread				
function	valve normally closed				
	symbol NC				
	valve normally o symbol N	4-12-1 -	B b W -2		
design	pressure balanced, with spring return				
body materials	① brass		2		
,	3		(5)		
	4		© ©		
valve seat	synthetic resin on metal				
seal materials	NBR, FPM	I, PE	PU, PTFE		
		,	· ·		
	general s	pecifications	options		
ports	CFM	threads G 3/8			
function		NC	NO		
pressure range	bar	0-40			
Kv value	m³/h	1,6			
vacuum	leak rate	1,0	< 10 ⁻⁶ mbar•l•s ⁻¹		
pressure-vacuum	P1⇔ P2				
back pressure	P ₂ > P ₁		available (max. 16 bar)		
media		emulsion - oil - neutral gases	other medias upon request		
abrasive media					
damping	opening				
floor discortion	closing				
flow direction	A ⇔ B 1/min	as marked 400			
switching cycles switching time	ms	opening 70 closing 80			
media temperature	°C	direct mounted pilot valve 60	> 60 °C upon request		
ambient temperature flush ports	°C	direct mounted pilot valve 50	> 50 °C upon request		
leak ports			tomporature range may 70°C		
limit switches manual override		via pilot valve	temperature range max 70°C		
approvals	-	na pitot valve			
mounting	-		mounting brackets		
weight	kg	0,3			
additional equipment					

electrical specifications options DC 24 V AC 230 V 50 Hz Un nominal voltage special voltage upon request special voltage upon request 2,5 W (actuation pressure range 4-7 bar) power consumption DC 4,8 W pick up 11,0 VA holding 8,5 VA AC IP65 (P54) protection acc. DIN 40050

energized duty rating	ED	100%	
connection		plug acc. DIN EN 175301-803 forn	n B, 4 positions x90° / wire diameter 6-8 mm
optional	M12x1	connector acc. DESINA	connector acc. VDMA
additional equipment		illuminated plug with varistor	
max. temperature	media	60°C	
	ambient	50°C	
explosion proof	E Ex e II T5	nominal voltage Un	DC 24 V 3,25 W
	_	power consumption	AC 230 V 50 Hz 2,90 W
	pneumatio	: specifications	options

actuation pressure range	bar	4-10	
air consumption	cm³/stroke	1,2	
cycle speed			
control	-	via 3/2 way pilot valve	
pilot valve interface	-	co-ax	CNOMO upon request
actuator ports	2/4	G 1/8	
<u> </u>			

options

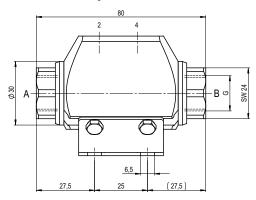
actuation pressure range actuator ports by media

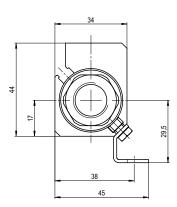
hydraulic specifications

coax® data sheet - coaxial valve

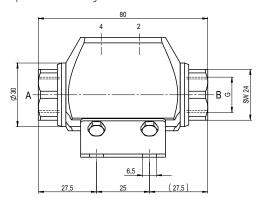
type CFM 08

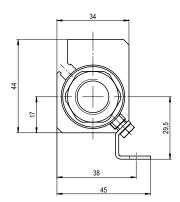
function: **NC** closed when not energized





function: **NO** open when not energized





pneumatic actuation (5/2 separately)



3/2-way pilot valve flow rate 60 l/min pressure range 3-10 bar



5/2 way pilot valve flow rate 700 l/min pressure range 3-10 bar G 1/8