coax® data sheet - coaxial valve

type MCF 08



08/2021



Above stated body materials refer to the valve port connections that get in contact with the media only!

details needed for main valve

- orifice
- port
- function NC/NO
- operating pressure
- flow rate
- media
- media temperature
- ambient temperature
- type of actuation

details needed for pneumatic actuation

- nominal voltage
- type of protection
- actuation pressure range min/max
- pilot valve type

The valves' technical design is based on media and application requirements. This can lead to deviations from the general specifications shown on the data sheet with regards to the design, sealing materials and characteristics.

If order or application specifications are incomplete or imprecise there exists a risk of an incorrect technical design of the valve for the required application. As a consequence, the physical and / or chemical properties of the materials or seals used, may not be suitable for the intended application.

specifications not highlighted are standard specifications highlighted in grey are optional

| 2/2-way valve | externally |
|----------------|------------|
| pressure range | PN 0-100 b |
| orifice | DN 8 mm |
| connection | thread |

symbol NC valve normally open

design body materials

function

valve seat seal materials

ports function pressure range Kv value

vacuum pressure-vacuum back pressure

damping flow direction switching cycles switching time

abrasive media

media temperature ambient temperature flush ports leak ports limit switches manual override approvals mounting additional equipment

nominal voltage

power consumption

protection energized duty rating connection optional additional equipment max. temperature

explosion proof

actuation pressure range air consumption cycle speed pilot valve interface actuator ports

actuation pressure range actuator ports by media

controlled

valve normally closed symbol NO

pressure balanced, with spring return ① brass 2 (3) (5) (4) (6)

synthetic resin on metal NBR, FPM, PTFE

general specifications options threads G 3/8 NO bar 0-100 m³/h 1,6 < 10-6 mbar•l•s-1 leak rate pressure side max. 100 bar vacuum side leak rate upon request P2 > P1 available (max. 16 bar) other medias upon request emulsion - oil - neutral gases opening by throttles on pilot valve closing A ⇒ B as marked 1/min 600 30-3000 ms opening 30-3000 closing > 60 °C upon request direct mounted pilot valve 60 > 50 °C upon request direct mounted pilot valve 50

temperature range max 70°C

mounting brackets

1,3

options electrical specifications

via pilot valve

pneumatic specifications

kg

| Un | DC 24 V | special voltage upon request |
|--------------|---------------------------------------|--|
| Un | AC 230 V 50 Hz | special voltage upon request |
| DC | 4,8 W | 2,5 W (actuation pressure range 4-7 bar) |
| AC | pick up 11,0 VA holding 8,5 VA | |
| IP65 (P54) | acc. DIN 40050 | |
| ED | 100% | |
| | plug acc. DIN EN 175301-803 form B, 4 | positions x90° / wire diameter 6-8 mm |
| M12x1 | connector acc. DESINA | connector acc. VDMA |
| | illuminated plug with varistor | |
| media | 60°C | |
| ambient | 50°C | |
| E Ex e II T5 | nominal voltage U₁ | DC 24 V 3,25 W |
| | power consumption | AC 230 V 50 Hz 2,90 W |
| | | |

| bar | 4-10 | 3-10 upon request |
|------------|--|---------------------------|
| cm³/stroke | 4,5 | |
| | main valve speed variable by throttleson pilot valve | |
| | preferably 5/2 way pilot valve | · |
| | co-ax | NAMUR acc. VDI / VDE 3845 |
| 2/4 | G 1/8 | |
| | | |

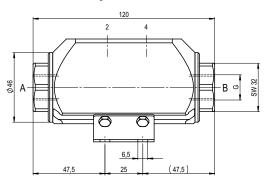
options

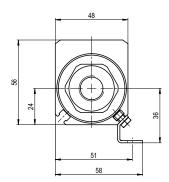
| hydraulic specifications | options |
|--------------------------|---------|
| | |
| | |
| | |

coax® data sheet - coaxial valve

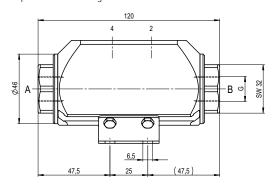
type MCF 08

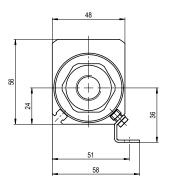
function: **NC** closed when not energized





function: **NO** open when not energized





pneumatic specifications



5/2 way pilot valve flow rate 700 l/min pressure range 3-10 bar G 1/8