pressure limitation valve

type HPB-N 15

3-HPB-N 15

valve type with pilot valve



control valve manuel externally controlled

pressure range PN 1-16 bar orifice DN 15 mm

connection thread function manual

stepless pressure regulation



4

E8.35-10/2013

Above stated body materials refer to the valve port connections that get in contact with the media only! externally controlled without spring return

body materials (1)

> 2 steel, galvanized (5) (3) 6

valve seat metal on metal seal materials FPM. PTFE

details needed for main valve

- orifice
- port
- pressure regulating range
- flow rate
- media
- media temperature
- ambient temperature

details needed for pneumatic actuation

- nominal voltage
- type of protection
- actuation pressure range min/max

actuation pressure range

compressed air

actuator ports

control

general specifications options ports threads G 1 SAE port DIN ISO 6162 function stepless regulation pressure regulation range bar 1-16 liquid - highly viscous - contaminated media abrasive media flow direction P⇒T as marked settling time < 900 ms media temperature 0 to +60 ambient temperature °C 0 to +50 approvals mounting mounting holes weight additional equipment security valve

	electrical specifications		options	
nominal voltage	Un	DC 24 V	special voltage upo	on request
	Un	AC 230 V 50 Hz	special voltage upo	on request
power consumption	DC	4,8 W	2,5 W	
	AC	pick up 11,0 VA holding 8,5 VA		
protection	IP65 (P54)	acc. DIN 40050		
energized duty rating	ED	100%		
connection		plug acc. DIN EN 175301-803 form B,	3 positions x90° / w	rire diameter 6-8 mm
optional	M12x1	connector acc. DESINA	connector acc. VD	MA
additional equipment		iluminated plug with varistor		
max. temperature	media	60°C		
	ambient	50°C		
explosion proof	E Ex e II T5	nominal voltage Un	DC 24 V	3,25 W
		power consumption	AC 230 V 50 Hz	2,90 W

pneumatic specifications

The valves' technical design is based on media and application requirements. This can lead to deviations from the general specifications shown on the data sheet with regards to the design, sealing materials and characteristics.

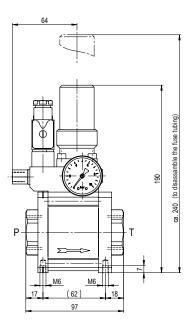
If order or application specifications are incomplete or imprecise there exists a risk of an incorrect technical design of the valve for the required application. As a consequence, the physical and / or chemical properties of the materials or seals used, may not be suitable for the intended application.

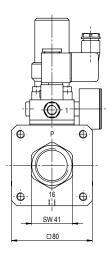
bar	see actuation pressure-diagram
	DIN ISO 8573-1 grade of compressed air quality 5/4/3
	preferably 3/2 way pilot valve during low pressure circulation mode
1	G 1/8

options

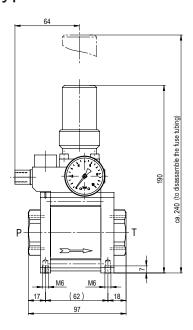
specifications not highlighted are standard specifications highlighted in grey are optional

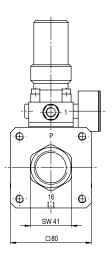
type **3-HPB-N 15**



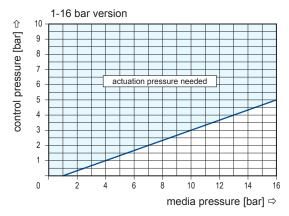


type HPB-N 15

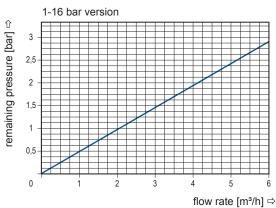




actuation pressure-diagram



pressureless circulation mode



Sound creation during low pressure circulation mode and flow Q= 6 m³/h ca. 70 dbA