Ultrasonic Diffuse, Analogue and Digital Output Types UA30CAD60....TI

• Cylindrical M30 with Ø40 front and PBT housing

- Sensing distance: 350-6000 mm
- Power supply: 12 (15) to 30 VDC
- Outputs: 0-10 VDC or 4-20 mA and one switching output NPN or PNP.
- Linearity error 1%
- Repeatability 1%
- Beam angle. ±7°
- Protection: Short-circuit, reverse polarity and overvoltage
- Protection degree IP 67, Nema 4X
- 2 m cable or M12 plug



Product Description

A family of diffuse ultrasonic sensors with sensing ranges from 350-6000 mm with a resolution as low as 15 mm. The sensor contains both an analogue and a digital output. The output is either 0-10V or 4-20 mA and the digital output NPN or PNP, NO or NC which forms a windows detection. The sensor is the ideal choice for distance measurement, level measurement, diameter measurement or loop control. Due to use of microprocessor control the digital filtering makes the sensor immune to most electromagnetic interferences.

Ordering Key	UA30CAD60NGM1TI
Ultrasonic sensor — Housing style — Housing size — Housing material — Housing length — Detection principle — Sensing distance — Output type — Output configuration — Connection — Teach-in —	

Type Selection

Housing diameter	Connec- tion	Rated operating dist. (S _n)	Analog Output	Digital output NPN/PNP	Ordering no.
M30	Plug M12	350-6000 mm	4-20 mA	NPN	UA 30 CAD 60 NG M1 TI
M30	Cable	350-6000 mm	4-20 mA	NPN	UA 30 CAD 60 NG TI
M30	Plug M12	350-6000 mm	0-10 V	NPN	UA 30 CAD 60 NK M1 TI
M30	Cable	350-6000 mm	0-10 V	NPN	UA 30 CAD 60 NK TI
M30	Plug M12	350-6000 mm	4-20 mA	PNP	UA 30 CAD 60 PG M1 TI
M30	Cable	350-6000 mm	4-20 mA	PNP	UA 30 CAD 60 PG TI
M30	Plug M12	350-6000 mm	0-10 V	PNP	UA 30 CAD 60 PK M1 TI
M30	Cable	350-6000 mm	0-10 V	PNP	UA 30 CAD 60 PK TI

Specifications

Rated operating distance (S _n)	Reference target: 1 mm metal rolled finish, size 200 x 200 mm 350 - 6000 mm	Rated operational voltage (U _B) NG or PG versions NK or PK versions	12 to 30 VDC 15 to 30 VDC (ripple included)
Blind zone	≤ 350 mm	Ripple (U _{rpp})	≤ 5%
Repeatability	1%	No-load supply current (I_o)	50 mA @ U _B max
Linear Accuracy	1%	Output current continuous	
Beam angle	±7°	digital output (l _a)	
Sensitivity		Max. load capacity 100 nF	300 mA
Push-button	P1 (longest setpoint)	Output current short-time digital output (I)	
Decelution	P2 (shortest setpoint)	Max. load capacity 100 nF	300 mA
Resolution	2 mm	Minimum operational current	
Temperature drift	±5%	digital output (l_)	0.5 mA
Temperature compensation	Yes		0.0 11/4
Hysteresis (H)	Min. 2.0%	OFF-state current digital output (I,)	10 µA



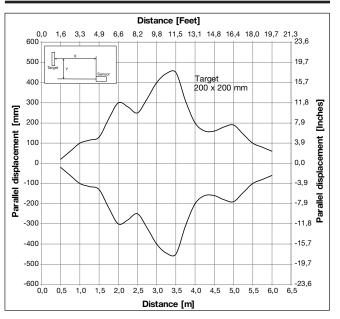
CARLO GAVAZZI

Specifications (cont.)

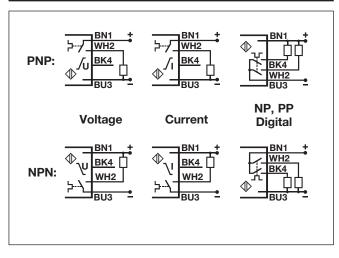
Voltage drop digital output (U _d)	\leq 2.2 VDC @ 100 mA
Protection Digital output	Short-circuit, overvoltage pulses and reverse polarity
Supply	Overvoltage pulses and reverse polarity
Analogue output	Overvoltage pulses
Analog output NG or PG types NK or PK types	4 to 20 mA 0 to 10 VDC
Load 4 to 20 mA 0 to 10 VDC	max. 500 Ω min. 3 kΩ
Carrier frequency	75 kHz
Operating frequency digital output (f)	≤ 1 Hz
Response time OFF-ON digital output (t_{ON})	≤ 500 mS
Response time ON-OFF digital output (t_{OFF})	≤ 500 mS
Response time analog output	≤ 500 mS
Power ON delay	≤ 300 mS
Output function, open collector	
By sensor type	NPN or PNP
Output switching function	One open collector transis- tor and one analogue output to be configured as: - Windows function with N.O or N.C. output. - Analogue output with positive or negative slope.
Indication Output ON Echo received	Yellow LED Green LED

Environment Installation category Pollution degree Degree of protection	III (IEC 60664/60664A; 60947-1) 3 (IEC 60664/60664A; 60947-1) IP67 (IEC 60529; 60947-1)	
Degree of protection	Nema 4X	
Ambient temperature		
Operating	-20° to +70°C (-4° to +158°F)	
Storage	-35° to +70°C (-31° to +158°F)	
Vibration	10 to 55 Hz, 1.0 mm/6G. (IEC/EN 60068-2-6)	
Shock	30 g / 11 mS, 3 directions (IEC/EN 60068-2-27)	
Rated insulation voltage	< 500 VAC (rms)	
Housing Material body Material front Material back, plug Material back, cable Material push-button Sealing around push-button Material sealing front	PBT Epoxy-glass resin Grilamid Grilamid TPE TPE TPE	
Connection Cable Plug	PVC, grey, 2 m, 4 x 0.34 mm², Ø = 4.7 mm M12, 4-pin (CON. 14-series)	
Tightening torque	≤ 1.5 Nm	
Weight		
Cable version	200 g	
Plug version	130 g	
CE-marking	Yes	
Approvals	cULus (UL508)	

Detection Range

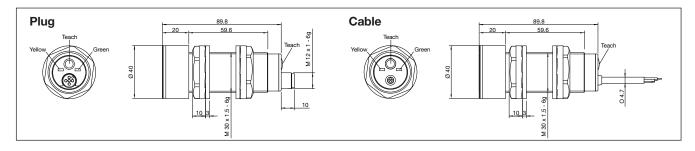


Wiring Diagram





Dimensions



Programming setup

General set up of sensing point P1 (longest distance) and Shortest distance (P2) independent of the sensor type or function.

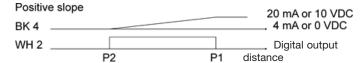
- 1) Mount the sensor in the selected application
- 2) Place a target in front of the sensor at the maximum required distance (P1), then press shortly on the teach-button, the yellow LED switches Off and then On again after a maximum of 2 seconds. The distance (P1) is now saved in the sensor and the target can be moved. I)
- 3) Place the target at the minimum distance requested (P2), then press shortly on the teach-button. The yellow LED turns Off and then it flashes 5 times. The distance (P2) is now saved in the sensor and the target can be moved. II)

I) P1 can be set to a maximum exceeding the family specification for the sensor by removing the target in front of the sensor. Push and hold the teach-button more than one second and the sensing distance is set at a unique distance for this sensor only. Do not use this function for an analogue output.

II) The second switch point can be set to a minimum by placing the target within the blind zone close to the sensor head or by covering the sensor head with your hand while teaching P2.

Sensors with one digital output and one analogue output UA..CAD..PG/PK/NG or NK types

1) The factory setting is Normally Open (N.O.) for the digital output and positive slope for the analogue output.



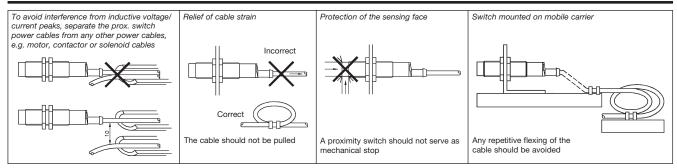
2) To reverse the slope to negative and reverse the N.O. output to Normally Closed (N.C.), push the teach-button for 8 seconds until the yellow LED flashes fast. Release the teach button and the LED will flash 5 times to acknowledge the change in function.

Negativ	ve slope		20 mA or 10 VDC
BK 4			4 mA or 0 VDC
WH 2			Digital output
	P2	P1	distance

3) To switch back to positive slope or N.O. output, repeat step 2.



Installation Hints



Delivery Contents

Accessories

• Connector type CONM14NF.. series

- Ultrasonic sensor: UA30CAD60..
- Installation instruction
- Mounting:
- 2 x M30 Nuts
- 2 x rubber washers
- Packaging: Carton box 54 x 107 x 173 mm